

District Health Assessment for Multiple District 1 through July 2024

MIERINA	TIONAL				Clubs							Mem	bership				Member	Strength	Canc	ellation		Reports	3	Finance	Le	adership)
Name	Status/ Number of Months in Status *	Active Clubs	Clubs in Status Quo	Clubs		Clubs	Cancelled Clubs	Net		Members	Current Total Members Count	YTD Add	Ne YTD (ii Drop Ac	ncludes tive and	YTD NetGrowth% (includes Active and Status Quo)	Member Count 12 Months Ago	Average Member Count Per Club	% of Clubs with less than 20 members	Average Cancelled Club Age	Members Lost Due to Cancelled Clubs	% of Clubs Reporting Service	% No MMR in 3 Months	% No Officer Report in 12 months	% of Clubs with balance 90+ days	Number of Zone Chairs Recorded	Number of Region Chairs Recorded	Officers Vacancies
1 A		70	0	70	0%	0	0	0	1765	0	1765	30	24	6	0.34%	1,764	25	53%	0	0	10%	36%	11%	3%	12	6	
1 BK		59	0	59	0%	0	0	0	1739	0	1739	6	7	-1	-0.06%	1,748	29	39%	0	0	20%	44%	8%	2%	8	1	
1 CN	T(24)	31	0	31	0%	0	0	0	969	0	969	14	4	10	1.04%	996	31	26%	0	0	10%	45%	13%	3%	0	0 GL	T,GMT,GST
1 CS	T(24)	23	0	23	0%	0	0	0	503	0	503	2	1	1	0.20%	520	22	57%	0	0	9%	48%	43%	0%	0	0 2nd VD0 .GS	G,GLT,GMT
1 D		47	0	47	0%	0	0	0	1416	0	1416	10	19	-9	-0.63%	1,428	30	26%	0	0	23%	11%	0%	4%	8	0	, .
1 F	T(24)	29	0	29	0%	0	0	0	821	0	821	4	4	0	0.00%	823	28	41%	0	0	14%	28%	28%	0%	6	0	
1 G	T(24)	32	0	32	0%	0	0	0	688	0	688	10	10	0	0.00%	705	22	47%	0	0	9%	44%	0%	0%	0	0	
1 H	T(24)	37	0	37	0%	0	0	0	888	0	888	1	2	-1	-0.11%	921	24	41%	0	0	5%	43%	35%	3%	0		VDG,2nd G,GLT,GMT
1 J		55	0	55	0%	0	0	0	2092	0	2092	15	6	9	0.43%	2,058	38	25%	0	0	25%	27%	22%	4%	0	0	
1 M	T(14)	48	0	48	0%	0	0	0	1179	0	1179	16	6	10	0.86%	1,221	25	40%	0	0	13%	42%	38%	2%	8	0	
		431	0	431	0%	0	0	0	12060	0	12060	108	83	25	0.21%	12,184	28	39%	0	0	15%	36%	18%	2%	42	7	

District Health Assessment for Multiple District 2 through July 2024

CAPTERNATION	OHAL				Clubs							Mem	bership				Member	Strength	Canc	ellation		Reports	s	Finance	Le	adership
Name o	Status/ Number of Months n Status *	Active Clubs	Clubs in Status Quo	Clubs		Clubs	Cancelled Clubs	Net		Members	Current Total Members Count		NetG YTD (incl Drop Activ	ludes re and	YTD letGrowth% (includes Active and Status Quo)	Member Count 12 Months Ago		% of Clubs with less than 20 members	Average Cancelled Club Age	Members Lost Due to Cancelled Clubs	% of Clubs Reporting Service	% No MMR in 3 Months	% No Officer Report in 12 months	% of Clubs with balance 90+ days	Number of Zone Chairs Recorded	Number District of Officers Region Vacancie Chairs ** Recorded
2 T1	T(14)	35	0	35	0%	0	0	0	1221	0	1221	7	6	1	0.08%	1,214	35	54%	0	0	11%	37%	14%	0%	3	0
2 T2	T(24)	33	0	33	0%	0	0	0	990	0	990	11	13	-2	-0.20%	972	30	48%	0	0	15%	52%	33%	0%	0	0
2 T3	T(24)	34	0	34	0%	0	0	0	664	0	664	4	16	-12	-1.78%	640	20	65%	0	0	12%	47%	24%	3%	0	0 GMT
2 E1	T(24)	40	0	40	0%	0	0	0	889	0	889	6	3	3	0.34%	929	22	55%	0	0	13%	45%	33%	3%	5	0
2 E2		53	0	53	0%	0	0	0	1702	0	1702	15	26	-11	-0.64%	1,700	32	40%	0	0	30%	21%	11%	4%	9	2
2 X1		65	0	65	0%	1	0	1	1935	0	1935	91	25	66	3.53%	1,756	30	37%	0	0	63%	23%	2%	6%	11	3
2 X2	T(24)	33	0	33	0%	0	0	0	936	0	936	9	6	3	0.32%	897	28	39%	0	0	18%	27%	18%	3%	8	0
2 X3		49	0	49	0%	0	0	0	1339	0	1339	15	30	-15	-1.11%	1,296	27	51%	0	0	27%	6%	0%	2%	9	2
2 A1	T(24)	38	0	38	0%	0	0	0	945	0	945	7	2	5	0.53%	986	25	61%	0	0	8%	42%	50%	0%	6	0
2 A2		58	0	58	0%	0	0	0	1438	0	1438	21	9	12	0.84%	1,377	25	53%	0	0	7%	41%	16%	2%	8	3
2 A3	T(24)	47	0	47	0%	0	0	0	1040	0	1040	2	5	-3	-0.29%	1,054	22	49%	0	0	15%	32%	23%	2%	0	1
2 S1		44	0	44	0%	0	0	0	1400	0	1400	10	9	1	0.07%	1,494	32	50%	0	0	16%	30%	9%	2%	0	0
2 S2		53	0	53	0%	0	0	0	1410	0	1410	17	12	5	0.36%	1,421	27	51%	0	0	26%	13%	2%	0%	7	0
2 S3		48	0	48	0%	0	0	0	1677	0	1677	36	14	22	1.33%	1,669	35	42%	0	0	27%	29%	4%	4%	6	0
2 S4		64	0	64	0%	1	0	1	1916	0	1916	69	40	29	1.54%	1,882	30	36%	0	0	28%	17%	9%	5%	7	1
2 S5		53	0	53	0%	0	0	0	2079	0	2079	8	20	-12	-0.57%	2,173	39	26%	0	0	13%	32%	23%	0%	4	0 GMT
		747	0	747	0%	2	0	2	21581	0	21581	328	236	92	0.43%	21,460	29	46%	0	0	22%	29%	15%	2%	83	12 /2024 11·22·01PM

Copyright 2024 LCI, Inc.

Printed On 8/9/2024 11:22:01PM MBR0085_DistrictHealthAssessment.rpt



District Health Assessment for Multiple District 2 through July 2024

INTE	WATIONAL				Clubs							Memb	oership				Member	Strength	Canc	ellation		Reports	5	Finance	Le	adership	
	Status/ ct Number e of Months in Status *	Active Clubs	Clubs in Status Quo		% Status Quo Clubs in Financia Suspension	Clubs	Cancelled Clubs	Net	Current Members I In Active I Clubs		Current Total Members Count	YTD Add	YTD (in	ncludes ctive and	YTD NetGrowth% (includes Active and Status Quo)	Months Ago	Member	% of Clubs with less than 20 members	Average Cancelled Club Age	Members Lost Due to Cancelled Clubs	Clubs Reporting	% No MMR in 3 Months	% No Officer Report in 12 months	% of Clubs with balance 90+ days	Number of Zone Chairs Recorded	of O	istrict fficers cancies **
3 E	T(24)	39	0	39	0%	0	0	0	821	0	821	7	6	1	0.12%	806	21	56%	0	0	3%	31%	46%	8%	0	0 1st VD VDG,G	
3 NW	T(24)	40	0	40	0%	0	0	0	976	0	976	1	2	-1	-0.10%	979	24	50%	0	0	10%	45%	25%	5%	8	0 2nd VI)G
3 SW	T(24)	54	0	54	0%	0	0	0	1040	0	1040	10	8	2	0.19%	1,065	19	59%	0	0	2%	48%	30%	4%	1	0 2nd VI)G
		133	0	133	0%	0	0	0	2837	0	2837	18	16	2	0.07%	2,850	21	56%	0	0	5%	42%	33%	5%	9	0	



District Health Assessment for Multiple District 4 through July 2024

CAPTERNATION	OWAL			(Clubs							Memb	pership				Member	Strength	Canc	ellation		Reports	5	Finance	Le	adership
	Status/ Number of Months n Status *	Active Clubs	Clubs in Status Quo	Clubs		Clubs	Cancelled Clubs	Net	Current Members I In Active I Clubs	Members	Current Total Members Count		YTD (included Drop Active)	wth Ne des (i and A	YTD etGrowth% includes ctive and atus Quo)	Member Count 12 Months Ago	Average Member Count Per Club	% of Clubs with less than 20 members	Average Cancelled Club Age	Members Lost Due to Cancelled Clubs	% of Clubs Reporting Service	% No MMR in 3 Months	% No Officer Report in 12 months	% of Clubs with balance 90+ days	Number of Zone Chairs Recorded	Number District of Officers Region Vacancies Chairs ** Recorded
4 C1	T(24)	35	0	35	0%	0	0	0	804	0	804	12	21	-9	-1.11%	826	23	46%	0	0	26%	31%	14%	0%	5	3 1st VDG,2nd VDG
4 C2	T(24)	48	0	48	0%	0	0	0	1143	0	1143	31	27	4	0.35%	1,149	24	56%	0	0	4%	25%	15%	0%	0	1 GST
4 C3	T(24)	39	0	39	0%	0	0	0	927	0	927	18	8	10	1.09%	905	24	44%	0	0	21%	13%	3%	3%	5	0
4 C4		56	0	56	0%	0	0	0	1876	0	1876	22	23	-1	-0.05%	1,816	34	32%	0	0	21%	16%	2%	2%	10	5
4 C5		49	0	49	0%	0	0	0	1278	0	1278	45	107	-62	-4.63%	1,389	26	45%	0	0	35%	24%	4%	4%	6	4
4 C6	T(24)	38	0	38	0%	0	0	0	955	0	955	5	8	-3	-0.31%	952	25	47%	0	0	24%	18%	3%	11%	13	0
4 A1		48	0	48	0%	0	0	0	1728	0	1728	9	9	0	0.00%	1,709	36	35%	0	0	17%	21%	6%	4%	5	0
4 A2		59	0	59	0%	0	0	0	1726	0	1726	18	11	7	0.41%	1,691	29	42%	0	0	14%	20%	12%	5%	1	4
4 A3	T(24)	30	0	30	0%	0	0	0	1076	0	1076	12	5	7	0.65%	1,021	36	30%	0	0	37%	20%	0%	3%	5	0 2nd VDG
4 L2		62	1	63	100%	0	0	0	1543	20	1563	21	17	4	0.26%	1,567	25	49%	0	0	24%	30%	14%	6%	0	9
4 L3	T(24)	51	1	52	100%	0	0	0	1099	11	1110	26	33	-7	-0.63%	1,042	22	62%	0	0	15%	19%	4%	6%	9	3 GLT
4 L4	T(24)	28	0	28	0%	0	0	0	1051	0	1051	11	5	6	0.57%	1,094	38	39%	0	0	36%	21%	0%	4%	4	0 GST
4 L5	T(24)	43	0	43	0%	0	0	0	847	0	847	12	7	5	0.59%	792	20	60%	0	0	19%	19%	7%	2%	7	0 2nd VDG
4 L6		50	0	50	0%	1	0	1	1251	0	1251	72	16	56	4.69%	1,262	25	52%	0	0	30%	34%	28%	2%	11	5
		636	2	638	100%	1	0	1	17304	31	17335	314	297	17	0.10%	17,215	27	46%	0	0	22%	23%	9%	4%	81	34



District Health Assessment for Multiple District 4 through July 2024

AVIERNIA	TIONAL				Clubs							Memb	pership				Member	Strength	Cance	ellation	_	Reports	5	Finance	L	eadership
Name	Status/ Number of Months in Status *	Active Clubs	Clubs in Status Quo			Clubs	Cancelled Clubs	Net	Current Members In Active Clubs	Members			YTD (inclu Drop Active	owth Nudes and	YTD etGrowth% (includes Active and status Quo)	Member Count 12 Months Ago	Average Member Count Per Club	% of Clubs with less than 20 members	Average Cancelled Club Age		% of Clubs Reporting Service	% No MMR in 3 Months	% No Officer Report in 12 months	% of Clubs with balance 90+ days	Number of Zone Chairs Recorded	Number District of Officers Region Vacancies Chairs ** Recorded
5M 1		51	0	51	0%	0	0	0	1722	0	1722	8	6	2	0.12%	1,728	34	22%	0	0	6%	39%	10%	6%	6	0
5M 2		63	0	63	0%	0	0	0	2263	0	2263	31	23	8	0.35%	2,277	36	19%	0	0	24%	32%	17%	2%	8	0
5M 3	T(24)	35	0	35	0%	0	0	0	992	0	992	11	10	1	0.10%	1,020	28	31%	0	0	17%	34%	3%	0%	0	0 1st VDG,GMT
5M 4		52	0	52	0%	0	0	0	1415	0	1415	5	2	3	0.21%	1,425	27	29%	0	0	17%	31%	4%	4%	5	0
5M 5		37	0	37	0%	0	0	0	1332	0	1332	7	16	-9	-0.67%	1,306	36	35%	0	0	32%	24%	8%	3%	0	0
5M 6	T(24)	32	0	32	0%	0	0	0	1187	0	1187	12	14	-2	-0.17%	1,229	37	34%	0	0	28%	3%	0%	0%	0	0
5M 7		51	0	51	0%	0	0	0	1682	0	1682	19	10	9	0.54%	1,714	33	20%	0	0	2%	20%	2%	2%	7	0 GST
5M 8		71	0	71	0%	0	0	0	2808	0	2808	14	18	-4	-0.14%	2,810	40	6%	0	0	39%	31%	6%	3%	0	0
5M 9		62	0	62	0%	0	0	0	1877	0	1877	16	22	-6	-0.32%	1,947	30	32%	0	0	27%	11%	3%	2%	0	0
5M 10	T(24)	23	0	23	0%	0	0	0	663	0	663	7	3	4	0.61%	675	29	48%	0	0	4%	43%	48%	9%	0	0 1st VDG
5M 11		45	0	45	0%	0	0	0	1231	0	1231	3	2	1	0.08%	1,272	27	40%	0	0	20%	36%	36%	0%	0	0
		522	0	522	0%	0	0	0	17172	0	17172	133	126	7	0.04%	17,403	33	26%	0	0	21%	27%	11%	2%	26	0



District Health Assessment for Multiple District 5 through July 2024

TATER	WATIONAL				Clubs							Meml	bership				Member	Strength	Cance	ellation	_	Reports	5	Finance	Le	adership)
	Status/ ct Number e of Months in Status *	Active Clubs	Clubs in Status Quo	Clubs	% Status Quo Clubs n Financia uspensior	Clubs		Net	Members In Active		Current Total Members Count		Neto YTD (inc Drop Acti	cludes ive and	YTD NetGrowth% (includes Active and Status Quo)	Months Ago	Member	% of Clubs with less than 20 members	Average Cancelled Club Age	_	% of Clubs Reporting Service	% No MMR in 3 Months	% No Officer Report in 12 months	% of Clubs with balance 90+ days	Number of Zone Chairs Recorded	of	Officers Vacancies **
5 NE	T(24)	52	0	52	0%	0	0	0	1215	5 0	1215	1	2	-1	-0.08%	1,163	23	46%	0	0	4%	62%	52%	0%	7	1	
5 NW	T(24)	46	0	46	0%	0	0	0	1245	5 0	1245	5	6	-1	-0.08%	1,148	27	39%	0	0	20%	46%	30%	2%	0	0	
5 SE	T(24)	40	0	40	0%	0	0	0	1039	0	1039	7	5	2	0.19%	1,026	26	38%	0	0	13%	35%	18%	0%	0	0	
5 SW	T(24)	29	0	29	0%	0	0	0	584	. 0	584	0	8	-8	-1.35%	604	20	69%	0	0	0%	59%	48%	7%	0	0 2nd VD ,GS	G,GLT,GMT
		167	0	167	0%	0	0	0	408	3 0	4083	13	21	-8	-0.20%	3,941	24	46%	0	0	10%	50%	37%	2%	7	1	



District Health Assessment for Multiple District 6 through July 2024

MIER	PWATIONAL				Clubs							Meml	pership				Member	Strength	Cance	ellation		Reports	3	Finance	Le	eaders	nip
Distric Name	Status/ ct Number e of Months in Status *	Active Clubs	Clubs in Status Quo		% Status Quo Clubs n Financia Suspensio	Clubs	Cancelle Clubs		Members		Current Total Members Count	YTD Add	YTD (included) Drop Active	owth Net(des (in	ncludes tive and	Member Count 12 Months Ago		% of Clubs with less than 20 members	Average Cancelled Club Age	Members Lost Due to Cancelled Clubs	% of Clubs Reporting Service	% No MMR in 3 Months	% No Officer Report in 12 months	% of Clubs with balance 90+ days	Number of Zone Chairs Recorded	Numb of Regio Chair Record	Officers n Vacancies s **
6 NE	T(24)	36	0	36	0%	0	0	0	887	0	887	6	5	1 (0.11%	845	25	56%	0	0	94%	31%	28%	3%	0	0	GLT,GMT,GST
6 C	T(24)	25	0	25	0%	0	0	0	485	. 0	485	0	2	-2 -	0.41%	506	19	76%	0	0	24%	28%	32%	0%	2	1	2nd VDG
6 SE	T(24)	22	0	22	0%	0	0	0	458	0	458	7	3	4 (0.88%	452	21	55%	0	0	18%	18%	5%	0%	0	0	2nd VDG
6 W	T(24)	28	0	28	0%	0	0	0	661	0	661	1	5	-4 -1	0.60%	693	24	64%	0	0	14%	21%	4%	0%	0	_	2nd VDG,GLT,GMT .GST
		111	0	111	0%	0	0	0	2491	1 0	2491	14	15	-1 -(0.04%	2,496	22	62%	0	0	43%	25%	18%	1%	2	1	



District Health Assessment for Multiple District 7 through July 2024

To the second	TERNATIONAL				Clubs							Memb	pership				Member	Strength	Cance	ellation		Reports	3	Finance	Le	eadership	
	Status/ rict Number ne of Months in Status *	Active Clubs	Clubs in Status Quo		% Status Quo Clubs n Financia suspension	Clubs		Net	Members In Active Clubs		Current Total Members Count		YTD (inclue Drop Active	owth Ne des (and A	YTD etGrowth% (includes Active and tatus Quo)	Member Count 12 Months Ago	Average Member Count Per Club	% of Clubs with less than 20 members	Average Cancelled Club Age	Members Lost Due to Cancelled Clubs	% of Clubs Reporting Service	% No MMR in 3 Months	% No Officer Report in 12 months	% of Clubs with balance 90+ days	Number of Zone Chairs Recorded	Number District of Officers Region Vacancies Chairs ** Recorded	ì
7 L	T(24)	25	0	25	0%	0	0	0	587	0	587	5	10	-5	-0.84%	623	23	52%	0	0	8%	44%	40%	0%	0	0 2nd VDG	
71	T(24)	30	0	30	0%	0	0	0	581	0	581	6	3	3	0.52%	581	19	60%	0	0	10%	23%	43%	3%	0	0 GMT	
70	T(24)	20	0	20	0%	0	0	0	460	0	460	4	1	3	0.66%	465	23	50%	0	0	10%	55%	35%	0%	0	0 2nd VDG,GLT,GS1	Т
7 N	T(24)	19	0	19	0%	0	0	0	386	0	386	0	0	0	0.00%	388	20	53%	0	0	0%	68%	84%	0%	0	0	
		94	0	94	0%	0	0	0	2014	4 0	2014	15	14	1	0.05%	2,057	21	54%	0	0	7%	45%	49%	1%	0	0	



District Health Assessment for Multiple District 8 through July 2024

•	WERHATIONAL .				Clubs							Memb	ership				Member	Strength	Cance	ellation		Reports	; 	Finance	Le	adership
	Status/ strict Number ame of Months in Status *	Active Clubs	Clubs in Status Quo		% Status Quo Clubs n Financia Suspensior	Clubs	Cancelled Clubs	Net	Current Members N In Active II Clubs		Current Total Members Count	YTD Add	Net YTD (in Drop Act	cludes ive and	YTD NetGrowth% (includes Active and Status Quo)	Months Ago	Average Member Count Per Club	% of Clubs with less than 20 members	Average Cancelled Club Age	Members Lost Due to Cancelled Clubs	% of Clubs Reporting Service	% No MMR in 3 Months	% No Officer Report in 12 months	% of Clubs with balance 90+ days	Number of Zone Chairs Recorded	Number District of Officers Region Vacancies Chairs ** Recorded
8	L T(24)	21	0	21	0%	0	0	0	662	0	662	6	2	4	0.61%	643	32	43%	0	0	5%	24%	10%	0%	5	0 GST
8	T(24)	21	0	21	0%	0	0	0	449	0	449	0	2	-2	-0.44%	444	21	62%	0	0	0%	67%	52%	5%	0	0 1st VDG,2nd VDG,GLT,GMT ,GST
8	D T(24)	21	0	21	0%	0	0	0	536	0	536	3	1	2	0.37%	533	26	38%	0	0	5%	19%	0%	5%	4	0 2nd VDG
8	N T(24)	31	0	31	0%	0	0	0	802	0	802	17	7	10	1.26%	784	26	39%	0	0	13%	29%	13%	0%	7	2
8	S T(24)	35	0	35	0%	0	0	0	1064	0	1064	1	7	-6	-0.56%	996	30	29%	0	0	26%	43%	0%	0%	4	0 GLT,GMT
		129	0	129	0%	0	0	0	3513	0	3513	27	19	8	0.23%	3,400	27	40%	0	0	12%	36%	13%	2%	20	2



District Health Assessment for Multiple District 9 through July 2024

TATER	WATIONAL				Clubs							Mem	bershi	р			Member	Strength	Cance	ellation		Reports	i	Finance	Le	eaders	hip
	Status/ ct Number e of Months in Status *	Active Clubs	Clubs in Status Quo		% Status Quo Clubs in Financia Suspensior	Clubs	Cancelled Clubs	Net	Members M In Active In Clubs		Current Total Members Count	YTD Add	YTD Drop A	(includes Active and	YTD NetGrowth% (includes Active and Status Quo)	Months Ago	Average Member Count Per Club	% of Clubs with less than 20 members	Average Cancelled Club Age	Members Lost Due to Cancelled Clubs	% of Clubs Reporting Service	% No MMR in 3 Months	% No Officer Report in 12 months	% of Clubs with balance 90+ days	Number of Zone Chairs Recorded	Num of Regi Chai Recor	Officers on Vacancies rs **
9 EC	T(24)	42	0	42	0%	0	0	0	1097	0	1097	11	13	-2	-0.18%	1,124	26	45%	0	0	14%	33%	14%	0%	0	1	
9 MC	T(24)	40	0	40	0%	0	0	0	847	0	847	7	10	-3	-0.35%	829	21	55%	0	0	13%	45%	20%	5%	0	0	1st VDG,2nd VDG
9 NC	T(24)	35	0	35	0%	0	0	0	815	0	815	0	1	-1	-0.12%	841	23	51%	0	0	9%	43%	34%	0%	0	0	1st VDG,2nd VDG
9 NE	T(24)	41	0	41	0%	0	0	0	1086	0	1086	4	5	-1	-0.09%	1,123	26	46%	0	0	22%	22%	15%	0%	0	0	
9 NW	T(24)	30	0	30	0%	0	0	0	596	0	596	2	4	-2	-0.33%	602	20	50%	0	0	0%	43%	27%	0%	0	0	1st VDG,2nd VDG,GLT,GMT
9 SE	T(24)	38	0	38	0%	0	0	0	762	0	762	0	7	-7	-0.91%	814	20	61%	0	0	16%	50%	21%	3%	0	0	DG,1st VDG,2nd VDG,GLT,GMT
9 SW	T(21)	45	0	45	0%	0	0	0	1175	0	1175	7	9	-2	-0.17%	1,157	26	49%	0	0	18%	40%	7%	0%	0	0	,GST 1st VDG,2nd VDG
		271	0	271	0%	0	0	0	6378	0	6378	31	49	-18	-0.28%	6,490	24	51%	0	0	14%	39%	19%	1%	0	1	



District Health Assessment for Multiple District 11 through July 2024

AVIERNIK	TIONAL				Clubs							Mem	bership	o			Member	Strength	Canc	ellation		Reports	i	Finance	Le	eadership
Name	Status/ Number of Months in Status *	Active Clubs	Clubs in Status Quo	Clubs		Clubs	Cancelled Clubs	Net	Current Members In Active Clubs	Members	Current Total Members Count		YTD (Drop A	includes	YTD NetGrowth% (includes Active and Status Quo)	Months Ago	Average Member Count Per Club	% of Clubs with less than 20 members	Average Cancelled Club Age	Members Lost Due to Cancelled Clubs	% of Clubs Reporting Service		% No Officer Report in 12 months	% of Clubs with balance 90+ days	Number of Zone Chairs Recorded	Number District of Officers Region Vacancies Chairs ** Recorded
11 A1	T(24)	32	0	32	0%	0	0	0	672	0	672	6	1	5	0.75%	674	21	59%	0	0	6%	31%	28%	3%	0	0 2nd VDG,GST
11 A2	T(14)	31	0	31	0%	0	0	0	1225	0	1225	13	15	-2	-0.16%	1,224	40	32%	0	0	10%	19%	16%	6%	0	0
11 B1	T(24)	40	0	40	0%	0	0	0	862	0	862	2	9	-7	-0.81%	892	22	53%	0	0	8%	35%	15%	0%	0	0 2nd VDG
11 B2	T(24)	31	0	31	0%	0	0	0	799	0	799	9	13	-4	-0.50%	820	26	45%	0	0	16%	6%	3%	0%	6	0 1st VDG,2nd VDG
11 C1	T(24)	25	0	25	0%	0	0	0	726	0	726	4	3	1	0.14%	748	29	56%	0	0	20%	44%	12%	0%	0	0 1st VDG,2nd VDG
11 C2	T(24)	31	0	31	0%	0	0	0	681	0	681	8	2	6	0.89%	727	22	48%	0	0	26%	29%	16%	0%	0	0 2nd VDG,GMT
11 D1	T(24)	34	0	34	0%	0	0	0	935	0	935	8	10	-2	-0.21%	939	28	44%	0	0	15%	35%	24%	3%	5	3
11 D2	T(11)	44	1	45	100%	0	0	0	1190	14	1204	6	8	-2	-0.17%	1,237	27	44%	0	0	44%	38%	4%	4%	6	2 GLT,GMT,GST
11 E1	T(24)	38	0	38	0%	0	0	0	898	0	898	10	7	3	0.34%	900	24	53%	0	0	11%	21%	0%	0%	0	0 1st VDG
11 E2	T(24)	26	0	26	0%	0	0	0	665	0	665	1	9	-8	-1.19%	668	26	50%	0	0	12%	27%	12%	0%	3	0 2nd VDG
		332	1	333	100%	0	0	0	8653	14	8667	67	77	-10	-0.12%	8,829	26	48%	0	0	17%	29%	13%	2%	20	5



District Health Assessment for Multiple District 12 through July 2024

•	WTERWATIONAL .				Clubs							Meml	pership				Member	Strength	Canc	ellation		Reports	5	Finance	Le	adership	
	Status/ strict Number ame of Months in Status *	Active Clubs	Clubs in Status Quo		% Status Quo Clubs n Financia Suspension	Clubs I	Cancelled Clubs	Net	Current Members In Active Clubs		Current Total Members Count	YTD Add	Net YTD (in Drop Act	cludes tive and	YTD NetGrowth% (includes Active and Status Quo)	Months Ago		% of Clubs with less than 20 members	Average Cancelled Club Age	Members Lost Due to Cancelled Clubs	% of Clubs Reporting Service	% No MMR in 3 Months	% No Officer Report in 12 months	% of Clubs with balance 90+ days	Number of Zone Chairs Recorded	of Of	istrict ficers ancies
12	L T(24)	30	0	30	0%	0	0	0	599	0	599	22	11	11	1.87%	615	20	63%	0	0	13%	30%	13%	3%	7	0	
12	T(24)	35	0	35	0%	0	0	0	815	0	815	7	6	1	0.12%	843	23	54%	0	0	31%	40%	34%	3%	0	0 2nd VI	OG,GST
12	O T(24)	30	0	30	0%	0	0	0	584	0	584	16	1	15	2.64%	603	19	67%	0	0	10%	43%	33%	0%	0	0	
12	N T(24)	37	0	37	0%	0	0	0	755	0	755	7	7	0	0.00%	788	20	59%	0	0	43%	22%	3%	3%	0	0	
12	s T(24)	35	0	35	0%	0	0	0	816	0	816	10	5	5	0.62%	869	23	54%	0	0	9%	43%	0%	0%	4	4	
		167	0	167	0%	0	0	0	3569	0	3569	62	30	32	0.90%	3,718	21	59%	0	0	22%	35%	16%	2%	11	4	



District Health Assessment for Multiple District 13 through July 2024

AMERICATION IN				Clubs							Mem	bership				Member	Strength	Cance	ellation		Reports	5	Finance	Le	eadership
Status/ District Number Name of Months in Status *	Active Clubs	Clubs in Status Quo		% Status Quo Clubs in Financial Suspensior	Clubs	Cancelled Clubs	Net	Members In Active Clubs	Members	Current Total Members Count	YTD Add	NetG YTD (incl Drop Activ	ludes re and	NetGrowth% (includes	Months Ago		% of Clubs with less than 20 members	Average Cancelled Club Age	Members Lost Due to Cancelled Clubs	% of Clubs Reporting Service	% No MMR in 3 Months	% No Officer Report in 12 months	% of Clubs with balance 90+ days	Number of Zone Chairs Recorded	Number District of Officers Region Vacancies Chairs ** Recorded
13 OH1	49	0	49	0%	0	0	0	1392	0	1392	3	13	-10	-0.71%	1,423	28	39%	0	0	29%	41%	2%	2%	9	3
13 OH2	53	0	53	0%	0	0	0	1637	0	1637	10	11	-1	-0.06%	1,661	31	28%	0	0	25%	32%	6%	0%	6	2
13 OH3	50	0	50	0%	0	0	0	1356	0	1356	4	10	-6	-0.44%	1,375	27	48%	0	0	18%	32%	2%	2%	8	2
13 OH4	50	0	50	0%	0	0	0	1293	0	1293	5	2	3	0.23%	1,257	26	38%	0	0	24%	38%	24%	2%	7	0
13 OH5	50	0	50	0%	0	0	0	1261	0	1261	8	23	-15	-1.18%	1,244	25	42%	0	0	16%	34%	2%	0%	7	2
13 OH6	53	0	53	0%	0	0	0	1431	0	1431	21	16	5	0.35%	1,505	27	42%	0	0	47%	19%	2%	0%	8	2
13 OH7 T(24)	49	0	49	0%	0	0	0	1203	0	1203	19	8	11	0.92%	1,179	25	53%	0	0	29%	37%	0%	0%	7	2
	354	0	354	0%	0	0	0	9573	3 0	9573	70	83	-13	-0.14%	9,644	27	41%	0	0	27%	33%	5%	1%	52	13

District Health Assessment for Multiple District 14 through July 2024

WIER	ATIONAL				Clubs							Mem	bership				Member	Strength	Cance	ellation		Reports	i	Finance	Le	adership
	Status/ t Number of Months in Status *	Active Clubs	Clubs in Status Quo	Clubs		Clubs	Clubs	Net	Current Members In Active Clubs	Members	Current Total Members Count		Net YTD (in Drop Act	ncludes tive and	YTD NetGrowth% (includes Active and Status Quo)	Member Count 12 Months Ago	Average Member Count Per Club	% of Clubs with less than 20 members	Average Cancelled Club Age	Members Lost Due to Cancelled Clubs	% of Clubs Reporting Service	% No MMR in 3 Months	% No Officer Report in 12 months	% of Clubs with balance 90+ days	Number of Zone Chairs Recorded	Number District of Officers Region Vacancies Chairs ** Recorded
14 A		51	0	51	0%	0	0	0	1261	0	1261	12	7	5	0.40%	1,237	25	45%	0	0	4%	31%	31%	2%	8	0
14 B	T(24)	30	0	30	0%	0	0	0	638	0	638	3	1	2	0.31%	668	21	50%	0	0	20%	47%	37%	3%	5	0 2nd VDG,GMT
14 C	T(24)	44	0	44	0%	0	0	0	1159	0	1159	4	5	-1	-0.09%	1,170	26	41%	0	0	25%	30%	0%	0%	8	0
14 D	T(23)	41	0	41	0%	0	0	0	1174	0	1174	16	19	-3	-0.25%	1,178	29	39%	0	0	24%	24%	22%	7%	0	0
14 E	T(24)	28	0	28	0%	0	0	0	686	0	686	6	2	4	0.59%	687	25	39%	0	0	14%	36%	7%	0%	3	0 2nd VDG
14 F	T(24)	36	0	36	0%	0	0	0	939	0	939	2	8	-6	-0.63%	939	26	33%	0	0	8%	22%	3%	3%	0	0 2nd VDG
14 G		55	0	55	0%	0	0	0	1474	0	1474	7	9	-2	-0.14%	1,487	27	44%	0	0	27%	13%	7%	5%	0	0
14 H	T(24)	26	1	27	100%	0	0	0	630	9	639	3	6	-3	-0.47%	677	24	56%	0	0	7%	52%	41%	7%	0	0 1st VDG,2nd VDG
14 J	T(24)	26	0	26	0%	0	0	0	704	0	704	5	10	-5	-0.71%	742	27	50%	0	0	4%	38%	4%	0%	7	0 1st VDG,2nd VDG
14 K	T(24)	28	0	28	0%	0	0	0	730	0	730	7	7	0	0.00%	721	26	39%	0	0	39%	14%	18%	0%	4	0 1st VDG,2nd VDG
14 L	T(24)	38	0	38	0%	0	0	0	835	0	835	10	11	-1	-0.12%	838	22	50%	0	0	3%	55%	55%	0%	0	0 GLT,GMT,GST
14 M	T(24)	40	0	40	0%	0	0	0	1015	0	1015	8	5	3	0.30%	1,009	25	38%	0	0	15%	10%	8%	5%	7	1 2nd VDG
14 N	T(24)	37	0	37	0%	0	0	0	924	0	924	9	12	-3	-0.32%	924	25	43%	0	0	14%	22%	0%	3%	3	0 1st VDG
14 P	T(24)	34	0	34	0%	0	0	0	894	0	894	15	10	5	0.56%	913	26	32%	0	0	32%	26%	29%	0%	0	0 1st VDG,2nd VDG
14 T	T(24)	37	0	37	0%	0	0	0	1152	0	1152	3	14	-11	-0.95%	1,160	31	16%	0	0	30%	27%	8%	0%	6	0
14 U	T(24)	26	0	26	0%	0	0	0	839	0	839	6	3	3	0.36%	832	32	23%	0	0	19%	27%	23%	8%	0	0
	l							I											I						l	



District Health Assessment for Multiple District 14 through July 2024

Two.	ERNATIONAL	Clubs										Memb	pership			Member	Strength	Cance	ellation		Reports	3	Finance	Le	eadership	
	Status/ rict Number ne of Months in Status *	Active Clubs	Clubs in Status Quo		% Status Quo Clubs in Financia Suspensior	Clubs I		Net		Members			YTD (includ Drop Active a	YTD wth NetGrowth? es (includes and Active and auo) Status Quo	6 Count 12 Months Ago		with less	Average Cancelled Club Age	Members Lost Due to Cancelled Clubs	% of Clubs Reporting Service	% No MMR in 3 Months	% No Officer Report in 12 months	% of Clubs with balance 90+ days	Number of Zone Chairs Recorded	Number of Region V Chairs Recorded	Officers
14 W	T(24)	25	0	25	0%	0	0	0	572	0	572	6	3	3 0.53%	551	23	56%	0	0	28%	8%	4%	4%	6	0 1st \VDG	VDG,2nd
		602	1	603	100%	0	0	0	15626	9	15635	122	132	-10 -0.06%	15,733	26	41%	0	0	18%	28%	17%	3%	57	1	



District Health Assessment for Multiple District 16 through July 2024

ANTERN	TIONAL				Clubs							Memb	ership				Member	Strength	Cance	ellation		Reports	5	Finance	Le	eadership
	Status/ t Number of Months in Status *	Active Clubs	Clubs in Status Quo		% Status Quo Clubs in Financia Suspensior	Clubs	Cancelled Clubs	Net	Current Members In Active Clubs	Members	Current Total Members Count		YTD (inclu Drop Active	rowth Nudes e and	YTD letGrowth% (includes Active and Status Quo)	Months Ago	Member	% of Clubs with less than 20 members	Average Cancelled Club Age	Members Lost Due to Cancelled Clubs	Clubs Reporting	% No MMR in 3 Months	% No Officer Report in 12 months	% of Clubs with balance 90+ days	Number of Zone Chairs Recorded	Number District of Officers Region Vacancies Chairs ** Recorded
16 N	T(24)	49	0	49	0%	0	0	0	1131	0	1131	13	14	-1	-0.09%	1,133	23	53%	0	0	2%	41%	33%	2%	0	0
16 J	T(4)	53	0	53	0%	0	1	-1	1241	0	1241	7	3	4	0.32%	1,263	23	45%	5	0	4%	36%	28%	2%	12	4
16 L		50	0	50	0%	0	0	0	1258	0	1258	11	14	-3	-0.24%	1,276	25	56%	0	0	10%	22%	0%	0%	7	2
		152	0	152	0%	0	1	-1	3630	0	3630	31	31	0	0.00%	3,672	24	51%	5	0	5%	33%	20%	1%	19	6



District Health Assessment for Multiple District 17 through July 2024

MIER	ATIONAL				Clubs							Memb	ership				Member	Strength	Cance	ellation		Reports	5	Finance	Le	eadership
	Status/ et Number of Months in Status *	Active Clubs	Clubs in Status Quo		% Status Quo Clubs In Financia Suspension	Clubs	Cancelled Clubs	Net	Members I In Active Clubs	Members	Current Total Members Count		NetG YTD (incl Drop Activ	udes e and	YTD letGrowth% (includes Active and Status Quo)	Months Ago	Member	% of Clubs with less than 20 members	Average Cancelled Club Age	Members Lost Due to Cancelled Clubs	Clubs Reporting	% No MMR in 3 Months	% No Officer Report in 12 months	% of Clubs with balance 90+ days	Number of Zone Chairs Recorded	Number District of Officers Region Vacancies Chairs ** Recorded
17 K	T(14)	64	0	64	0%	0	0	0	1156	0	1156	2	11	-9	-0.77%	1,203	18	61%	0	0	6%	56%	5%	2%	10	0
17 A		71	0	71	0%	0	0	0	1391	0	1391	4	18	-14	-1.00%	1,462	20	61%	0	0	11%	23%	1%	0%	10	0
17 N		68	0	68	0%	0	0	0	1379	0	1379	22	19	3	0.22%	1,439	20	60%	0	0	9%	34%	13%	1%	13	0
		203	0	203	0%	0	0	0	3926	0	3926	28	48	-20	-0.51%	4,104	19	61%	0	0	9%	37%	6%	1%	33	0



District Health Assessment for Multiple District 18 through July 2024

TATE	PNATIONAL				Clubs							Meml	bership				Member	Strength	Cance	ellation		Reports	5	Finance	Le	adership	
	Status/ ct Number e of Months in Status *	Active Clubs	Clubs in Status Quo		% Status Quo Clubs in Financia Suspension	Clubs I	Cancelled Clubs	Net	Current Members In Active Clubs		Current Total Members Count	YTD Add	YTD (inclu Drop Active	rowth No udes e and A	YTD etGrowth% (includes Active and tatus Quo)	Months Ago	Member	% of Clubs with less than 20 members	Average Cancelled Club Age	Members Lost Due to Cancelled Clubs	% of Clubs Reporting Service	% No MMR in 3 Months	% No Officer Report in 12 months	% of Clubs with balance 90+ days	Number of Zone Chairs Recorded	of O	District Officers acancies
18 L	T(24)	44	0	44	0%	0	0	0	1163	0	1163	8	14	-6	-0.51%	1,176	26	41%	0	0	23%	39%	39%	0%	0	0 GST	
18 I	T(24)	46	0	46	0%	0	1	-1	925	0	925	11	8	3	0.33%	944	20	61%	90	2	26%	33%	24%	2%	18	0	
18 O	T(24)	40	0	40	0%	0	0	0	777	0	777	11	10	1	0.13%	815	19	68%	0	0	8%	38%	40%	3%	0	0	
18 N	T(24)	48	0	48	0%	0	0	0	1054	0	1054	20	11	9	0.86%	1,082	22	60%	0	0	31%	21%	0%	2%	6	3 2nd V	/DG
		178	0	178	0%	0	1	-1	3919	0	3919	50	43	7	0.18%	4,017	22	57%	90	2	22%	32%	25%	2%	24	3	



District Health Assessment for Multiple District 19 through July 2024

THE THAT TO WAS				Clubs							Mem	bership)			Member	Strength	Canc	ellation		Reports	s	Finance	L(eaders	ship
Status/ District Number Name of Months in Status *	Active Clubs	Clubs in Status Quo		% Status Quo Clubs n Financia Suspension	Clubs I	Cancelled Clubs	Net	Current Members In Active Clubs		Current Total Members Count	YTD Add	YTD (Drop A	includes ctive and	YTD NetGrowth% (includes Active and Status Quo)	Months Ago	Member	% of Clubs with less than 20 members	Average Cancelled Club Age	Members Lost Due to Cancelled Clubs	% of Clubs Reporting Service	% No MMR in 3 Months	% No Officer Report in 12 months	% of Clubs with balance 90+ days	Number of Zone Chairs Recorded	Num o Reg Cha Reco	f Officers ion Vacancies irs **
19 I	14	0	14	0%	0	0	0	392	. 0	392	7	9	-2	-0.51%	399	28	36%	0	0	21%	29%	7%	7%	0	0	2nd VDG,GST
19 L	6	0	6	0%	0	0	0	230	0	230	1	0	1	0.44%	232	38	0%	0	0	17%	50%	0%	0%	0	0	2nd VDG
19 N	77	0	77	0%	0	0	0	2191	0	2191	26	42	-16	-0.72%	2,215	28	47%	0	0	26%	29%	14%	0%	10	0	
19 O	39	0	39	0%	0	0	0	1123	0	1123	19	33	-14	-1.23%	1,138	29	44%	0	0	28%	36%	13%	3%	7	0	
19 S	59	0	59	0%	0	0	0	1630	0	1630	14	13	1	0.06%	1,627	28	39%	0	0	8%	36%	32%	8%	10	0	2nd VDG
	195	0	195	0%	0	0	0	5566	6 0	5566	67	97	-30	-0.54%	5,611	29	42%	0	0	21%	33%	18%	4%	27	0	



District Health Assessment for Multiple District 20 through July 2024

THIERNIK.	TOWN				Clubs							Mem	bership				Member	Strength	Cance	ellation		Reports	i	Finance	Le	eadership
Name	Status/ Number of Months in Status *	Active Clubs	Clubs in Status Quo			Clubs		Net	Current Members M In Active I Clubs	/lembers	Current Total Members Count		Net@ YTD (inc Drop Activ	ludes ve and	YTD NetGrowth% (includes Active and Status Quo)	Member Count 12 Months Ago	Average Member Count Per Club	% of Clubs with less than 20 members	Average Cancelled Club Age	Members Lost Due to Cancelled Clubs	% of Clubs Reporting Service	% No MMR in 3 Months	% No Officer Report in 12 months	% of Clubs with balance 90+ days	Number of Zone Chairs Recorded	Number District of Officers Region Vacancies Chairs ** Recorded
20 N	T(24)	45	0	45	0%	0	0	0	1181	0	1181	12	25	-13	-1.09%	1,187	26	36%	0	0	13%	22%	2%	0%	0	0 GST
20 E1	T(24)	37	0	37	0%	0	0	0	1177	0	1177	6	5	1	0.09%	1,212	32	27%	0	0	11%	41%	11%	0%	0	0 GLT,GMT,GST
20 E2	T(24)	35	0	35	0%	0	0	0	850	0	850	1	2	-1	-0.12%	856	24	54%	0	0	34%	31%	3%	0%	4	0
20 W		48	0	48	0%	0	0	0	1267	0	1267	11	8	3	0.24%	1,265	26	35%	0	0	8%	46%	8%	6%	7	5 1st VDG,2nd VDG
20 Y	T(24)	48	0	48	0%	0	0	0	1164	0	1164	15	14	1	0.09%	1,206	24	42%	0	0	8%	31%	0%	0%	0	0 2nd VDG
20 O	T(24)	46	0	46	0%	0	0	0	1171	0	1171	34	12	22	1.91%	1,169	25	37%	0	0	26%	26%	4%	2%	0	0
20 R1	T(24)	27	0	27	0%	0	0	0	700	0	700	2	2	0	0.00%	700	26	44%	0	0	7%	37%	26%	0%	0	0
20 R2	T(24)	35	0	35	0%	0	0	0	1162	0	1162	14	11	3	0.26%	1,075	33	43%	0	0	9%	29%	3%	3%	10	6 GLT,GMT
20 K1		65	0	65	0%	0	0	0	1926	0	1926	11	32	-21	-1.08%	1,924	30	35%	0	0	23%	32%	14%	6%	16	5
20 K2	T(1)	34	2	36	100%	0	0	0	1201	62	1263	12	12	0	0.00%	1,222	35	39%	0	0	11%	31%	3%	8%	5	0 2nd VDG
20 S	T(23)	39	0	39	0%	0	0	0	1147	0	1147	9	13	-4	-0.35%	1,159	29	38%	0	0	8%	38%	21%	5%	5	0 2nd VDG
		459	2	461	100%	0	0	0	12946	62	13008	127	136	-9	-0.07%	12,975	28	39%	0	0	15%	33%	8%	3%	47	16



District Health Assessment for Multiple District 21 through July 2024

To the second	TERNATIONAL T				Clubs							Meml	ership			Member	Strength	Cance	ellation		Reports	5	Finance	Le	eadership	
	Status/ rict Number ne of Months in Status *	Active Clubs	Clubs in Status Quo		% Status Quo Clubs in Financial Suspensior	Clubs		Net	Current Members In Active Clubs	Members	Current Total Members Count	YTD Add	YTD (include Drop Active a		Months Ago	Member	with less	Average Cancelled Club Age	Members Lost Due to Cancelled Clubs	Clubs Reporting		% No Officer Report in 12 months	% of Clubs with balance 90+ days	Number of Zone Chairs Recorded	Number Dist of Offic Region Vacar Chairs * Recorded	cers
21 N		59	0	59	0%	0	0	0	1497	0	1497	48	10	38 2.60%	1,279	25	47%	0	0	31%	10%	0%	0%	10	1	
21 S	T(24)	46	0	46	5 0%	0	1	-1	1036	0	1036	13	12	1 0.10%	1,017	23	48%	74	1	26%	2%	2%	2%	5	0	
		105	0	105	0%	0	1	-1	2533	3 0	2533	61	22	39 1.56%	2,296	24	48%	74	1	29%	7%	1%	1%	15	1	_



District Health Assessment for Multiple District 22 through July 2024

	TERNATIONAL				Clubs							Mem	bership				Member	Strength	Cance	ellation		Reports	3	Finance	Le	eader	ship
	Status/ rict Number ne of Months in Status *	Active Clubs	Clubs in Status Quo		% Status Quo Clubs n Financia suspension	Clubs	Cancelled Clubs	Net	Current Members In Active Clubs		Current Total Members Count	YTD Add	NetG YTD (inc Drop Activ	ludes ve and	YTD NetGrowth% (includes Active and Status Quo)	Months Ago	Member	% of Clubs with less than 20 members	Average Cancelled Club Age	Members Lost Due to Cancelled Clubs	% of Clubs Reporting Service	% No MMR in 3 Months	% No Officer Report in 12 months	% of Clubs with balance 90+ days	Number of Zone Chairs Recorded	Num o Reg Cha Reco	f Officers ion Vacancies irs **
22 A	T(24)	22	0	22	0%	0	0	0	511	0	511	2	4	-2	-0.39%	516	23	55%	0	0	27%	27%	18%	0%	0	0	2nd VDG,GST
22 B		45	0	45	0%	0	0	0	1316	0	1316	2	2	0	0.00%	1,288	29	36%	0	0	16%	36%	9%	2%	0	0	2nd VDG
22 C	T(24)	44	0	44	0%	0	0	0	1129	0	1129	10	6	4	0.36%	1,058	26	48%	0	0	14%	34%	20%	11%	8	0	
22 D	T(23)	35	0	35	0%	0	0	0	1212	0	1212	9	2	7	0.58%	1,227	35	26%	0	0	34%	26%	17%	3%	5	0	
22 W	,	50	0	50	0%	0	2	-2	1586	0	1586	11	27	-16	-1.00%	1,596	32	34%	28	9	32%	28%	18%	2%	12	4	
		196	0	196	0%	0	2	-2	5754	0	5754	34	41	-7	-0.12%	5,685	29	38%	28	9	24%	31%	16%	4%	25	4	



District Health Assessment for Multiple District 23 through July 2024

MTERNATIONAL				Clubs							Meml	pership			Membe	r Strength	Canc	ellation		Report	s	Finance	L	eadership
Status/ District Number Name of Months in Status	Active Clubs	Clubs in Status Quo		% Status Quo Clubs in Financia Suspensior	Clubs	Cancelled Clubs	Net	Members In Active Clubs	Members	Current Total Members Count	YTD Add	YTD (include Drop Active a		Months d Ago	Member	Clubs with less	Average Cancelled Club Age	Members Lost Due to Cancelled Clubs	Clubs Reporting		% No Officer Report in 12 months	% of Clubs with balance 90+ days	Number of Zone Chairs Recorded	Number District of Officers Region Vacancies Chairs ** Recorded
23 A	47	0	47	0%	0	0	0	1258	0	1258	12	12	0 0.00%	1,253	27	47%	0	0	32%	15%	6%	0%	0	0
23 B	55	0	55	5 0 %	0	0	0	1781	0	1781	12	8	4 0.23%	1,805	32	29%	0	0	16%	24%	4%	2%	7	0
23 C	52	0	52	0%	0	0	0	1507	0	1507	6	8	-2 -0.13%	1,480	29	38%	0	0	21%	21%	0%	0%	8	0
-	1																1		 					
	154	0	154	0%	0	0	0	4546	0	4546	30	28	2 0.04%	4,538	30	38%	0	0	23%	20%	3%	1%	15	0



District Health Assessment for Multiple District 24 through July 2024

MIERNATIONAL				Clubs							Meml	bership				Member	Strength	Cance	ellation		Reports	5	Finance	Le	eadership	_
Status/ District Number Name of Months in Status	Active Clubs	Clubs in Status Quo		% Status Quo Clubs n Financia Suspension	Clubs		Net	Members In Active		Current Total Members Count	YTD Add	Ne YTD (ir Drop Ac	ncludes tive and	YTD NetGrowth% (includes Active and Status Quo)	Months Ago	Average Member Count Per Club	% of Clubs with less than 20 members	Average Cancelled Club Age	Members Lost Due to Cancelled Clubs	% of Clubs Reporting Service	% No MMR in 3 Months	% No Officer Report in 12 months	% of Clubs with balance 90+ days	Number of Zone Chairs Recorded	Number District of Officers Region Vacancies Chairs ** Recorded	;
24 C	51	0	51	0%	0	0	0	1261	0	1261	7	12	-5	-0.39%	1,227	25	47%	0	0	29%	29%	2%	4%	15	0	
241	82		82		0	0	0	1000		1689	6	15	-9	-0.53%	1,728	21	66%	0	0	20%	24%	17%	4%	6	2	
24 L	78	0	78	0%	0	0	0	2209	0	2209	21	12	9	0.41%	2,267	28	42%	0	0	19%	22%	21%	3%	13	5 GLT,GMT,GS	iΙ
	211	0	211	0%	0	0	0	5159	0	5159	34	39	-5	-0.10%	5,222	24	53%	0	0	22%	25%	15%	3%	34	7	



District Health Assessment for Multiple District 25 through July 2024

•	WIERHATIONAL	_				Clubs							Memi	bership				Member	Strength	Cance	ellation		Reports	5	Finance	Le	adershi	p
	istrict Nu Name of N	mber	Active Clubs	Clubs in Status Quo		% Status Quo Clubs in Financia Suspensior	Clubs	Cancelled Clubs	Net	Current Members In Active Clubs		Current Total Members Count		NetG YTD (incl Drop Activ	ludes re and	NetGrowth% (includes	Member Count 12 Months Ago		% of Clubs with less than 20 members	Average Cancelled Club Age	Members Lost Due to Cancelled Clubs	% of Clubs Reporting Service	% No MMR in 3 Months	% No Officer Report in 12 months	% of Clubs with balance 90+ days	Number of Zone Chairs Recorded	Number of Region Chairs Recorde	Officers Vacancies **
2	5 A	T(24)	46	0	46	0%	0	0	0	1093	0	1093	17	4	13	1.20%	1,127	24	48%	0	0	9%	30%	2%	4%	8	0 2r	nd VDG
2	5 B	T(24)	45	0	45	0%	0	0	0	984	0	984	5	8	-3	-0.30%	995	22	49%	0	0	9%	36%	22%	0%	0	0 G	LT
2	5 C		51	0	51	0%	0	0	0	1302	0	1302	12	6	6	0.46%	1,307	26	61%	0	0	31%	57%	45%	2%	0	0 2r	nd VDG
2	5 D	T(24)	34	0	34	0%	0	0	0	1126	0	1126	9	2	7	0.63%	1,101	33	35%	0	0	29%	41%	32%	0%	0	0 2r	nd VDG
2	5 E	T(24)	50	0	50	0%	0	0	0	1101	0	1101	7	8	-1	-0.09%	1,138	22	54%	0	0	24%	28%	2%	0%	0	0 1s	st VDG
2	5 F		53	0	53	0%	0	0	0	1250	0	1250	12	6	6	0.48%	1,278	24	43%	0	0	21%	40%	28%	6%	6	1	
2	5 G	T(23)	44	0	44	0%	0	0	0	1149	0	1149	4	3	1	0.09%	1,153	26	39%	0	0	20%	36%	25%	0%	0	0	
_			323	0	323	0%	0	0	0	8005	5 0	8005	66	37	29	0.36%	8,099	25	48%	0	0	20%	38%	22%	2%	14	1	



District Health Assessment for Multiple District 26 through July 2024

TIME	WATIONAL				Clubs							Meml	pership				Member	Strength	Cance	ellation		Reports	3	Finance	Le	eadership
	Status/ ct Number e of Months in Status *	Active Clubs	Clubs in Status Quo	Clubs	% Status Quo Clubs n Financial Suspension	Clubs	Cancelled Clubs	Net		embers	Current Total Members Count		NetG YTD (incl Drop Activ	udes e and	YTD NetGrowth% (includes Active and Status Quo)	Member Count 12 Months Ago	Average Member Count Per Club	% of Clubs with less than 20 members	Average Cancelled Club Age	Members Lost Due to Cancelled Clubs	% of Clubs Reporting Service	% No MMR in 3 Months	% No Officer Report in 12 months	% of Clubs with balance 90+ days	Number of Zone Chairs Recorded	Number District of Officers Region Vacancies Chairs ** Recorded
26 M1	T(24)	34	0	34	0%	0	1	-1	944	0	944	5	12	-7	-0.74%	983	28	50%	40	0	0%	26%	15%	0%	0	0 2nd VDG
26 M2	T(24)	37	0	37	0%	0	0	0	1111	0	1111	4	5	-1	-0.09%	1,135	30	35%	0	0	14%	43%	22%	3%	7	0
26 M3	T(24)	50	0	50	0%	0	0	0	1063	0	1063	8	17	-9	-0.84%	1,069	21	52%	0	0	10%	46%	24%	2%	0	0 GST
26 M4	T(24)	49	0	49	0%	0	0	0	975	0	975	9	6	3	0.31%	1,025	20	55%	0	0	8%	33%	31%	0%	0	0
26 M5	T(24)	38	0	38	0%	0	0	0	840	0	840	6	5	1	0.12%	871	22	55%	0	0	13%	26%	3%	3%	8	0 2nd VDG
26 M6	T(24)	37	0	37	0%	0	0	0	809	0	809	9	6	3	0.37%	859	22	51%	0	0	11%	35%	41%	3%	7	0 2nd VDG
26 M7	T(24)	32	0	32	0%	0	0	0	1118	0	1118	10	2	8	0.72%	1,163	35	41%	0	0	6%	44%	34%	0%	0	0 1st VDG,2nd VDG
-		277	0	277	0%	0	1	-1	6860	0	6860	51	53	-2	-0.03%	7,105	25	49%	40	0	9%	36%	24%	1%	22	0



District Health Assessment for Multiple District 27 through July 2024

MIERNATIONAL				Clubs							Meml	pership				Member	Strength	Canc	ellation		Reports	5	Finance	L	eadership	
Status/ District Number Name of Months in Status *	Active Clubs	Clubs in Status Quo			Clubs		Net	Current Members In Active Clubs	Members	Current Total Members Count		Net G YTD (inc Drop Activ	ludes ve and	YTD NetGrowth% (includes Active and Status Quo)	Member Count 12 Months Ago	Average Member Count Per Club	% of Clubs with less than 20 members	Average Cancelled Club Age	Members Lost Due to Cancelled Clubs	% of Clubs Reporting Service		% No Officer Report in 12 months	% of Clubs with balance 90+ days	Number of Zone Chairs Recorded		District officers cancies
27 A1	51	0	51	0%	0	0	0	1935	0	1935	14	11	3	0.16%	1,920	38	31%	0	0	10%	29%	4%	2%	5	0	
27 A2	39	0	39	0%	0	0	0	1261	0	1261	6	15	-9	-0.71%	1,284	32	26%	0	0	15%	15%	23%	5%	8	0	
27 B1	63	0	63	0%	0	0	0	1817	0	1817	5	12	-7	-0.38%	1,856	29	33%	0	0	40%	37%	0%	0%	9	0	
27 B2	67	0	67	0%	0	0	0	2112	0	2112	12	13	-1	-0.05%	2,163	32	31%	0	0	31%	22%	1%	0%	9	0 2nd VI	DG
27 C1	51	0	51	0%	0	0	0	1367	0	1367	6	8	-2	-0.15%	1,368	27	25%	0	0	10%	45%	4%	2%	0		GLT,GMT
27 C2	40	0	40	0%	0	0	0	1454	0	1454	21	14	7	0.48%	1,418	36	25%	0	0	10%	18%	25%	3%	7	,GST 5 2nd VI	DG
27 D1	57	0	57	0%	0	0	0	2086	0	2086	15	16	-1	-0.05%	2,062	37	32%	0	0	28%	21%	7%	0%	12	0	
27 D2	47	0	47	0%	0	0	0	1589	0	1589	15	7	8	0.51%	1,568	34	30%	0	0	17%	34%	17%	2%	0	0	
27 E1	43	0	43	0%	0	0	0	1405	0	1405	10	13	-3	-0.21%	1,388	33	26%	0	0	19%	26%	2%	2%	7	0 GST	
27 E2	44	0	44	0%	0	0	0	1590	0	1590	10	16	-6	-0.38%	1,595	36	25%	0	0	16%	45%	25%	0%	8	0	
	502	0	502	0%	0	0	0	16616	6 0	16616	114	125	-11	-0.07%	16,622	33	29%	0	0	21%	29%	10%	1%	65	5	



District Health Assessment for Multiple District 28 through July 2024

To the second	VERNATIONAL.	Clubs										Memb	ership			Member	Strength	Cance	ellation		Reports	5	Finance	Le	eadersh	ıip
	Status/ rict Number me of Months in Status *	Active Clubs	Clubs in Status Quo		% Status Quo Clubs in Financia Suspensior	Clubs		Net	Current Members In Active Clubs	Members	Current Total Members Count	YTD Add	YTD (include Drop Active ar	•	Months Ago	Member	% of Clubs with less than 20 members	Average Cancelled Club Age	Members Lost Due to Cancelled Clubs	% of Clubs Reporting Service	% No MMR in 3 Months	% No Officer Report in 12 months	% of Clubs with balance 90+ days	Number of Zone Chairs Recorded	Numbe of Region Chairs Recorde	Officers on Vacancies s **
28 L	T(24)	26	0	26	0%	0	0	0	450	0	450	6	3	3 0.67%	436	17	65%	0	0	15%	42%	0%	0%	0	0 2	2nd VDG
28 1	T(24)	25	0	25	0%	0	0	0	505	0	505	0	5	-5 -0.98%	516	20	68%	0	0	4%	32%	24%	4%	5	0 0	3LT
		51	0	51	0%	0	0	0	955	0	955	6	8	-2 -0.21%	952	19	67%	0	0	10%	37%	12%	2%	5	0	



District Health Assessment for Multiple District 29 through July 2024

To.	ERNATIONAL P				Clubs							Meml	bership				Member	Strength	Cance	ellation	_	Reports	5	Finance	Le	eaders	hip
	Status/ ict Number ne of Months in Status *	Active Clubs	Clubs in Status Quo		% Status Quo Clubs in Financia Suspensior	Clubs	Cancelled Clubs	Net	Current Members In Active Clubs		Current Total Members Count	YTD Add	YTD (ii Drop Ac	ncludes ctive and	YTD NetGrowth% (includes Active and Status Quo)	Months Ago	Average Member Count Per Club	% of Clubs with less than 20 members	Average Cancelled Club Age	_	% of Clubs Reporting Service	% No MMR in 3 Months	% No Officer Report in 12 months	% of Clubs with balance 90+ days	Number of Zone Chairs Recorded	Numl of Regi Chai Recor	Officers on Vacancies irs **
29 L	T(24)	46	0	46	0%	0	0	0	985	0	985	6	6	0	0.00%	990	21	52%	0	0	15%	39%	26%	4%	8	0	1st VDG
29 C 29 I	T(24)	48 55	0	48 55		0	0	0	552		902 1428	7 5	3 14	-9	0.45%	890 1,456	19 26	58% 40%	0	0	8% 18%	48% 47%	44% 45%	4% 0%	4 5		1st VDG,2nd VDG,GLT,GMT ,GST 2nd VDG
		149	0	149	0%	0	0	0	3315	0	3315	18	23	-5	-0.15%	3,336	22	50%	0	0	14%	45%	39%	3%	17	1	



District Health Assessment for Multiple District 30 through July 2024

To the second	VERNATIONAL.	Clubs										Memb	pership			Member	Strength	Cance	ellation		Reports	5	Finance	Le	eadership	_
	Status/ rict Number me of Months in Status *	Active Clubs	Clubs in Status Quo		% Status Quo Clubs in Financia Suspensior	Clubs		Net	Current Members In Active Clubs	Members	Current Total Members Count	YTD Add	YTD (include Drop Active a	YTD vth NetGrowth% es (includes nd Active and uo) Status Quo)	Count 12 Months Ago		% of Clubs with less than 20 members	Average Cancelled Club Age	Members Lost Due to Cancelled Clubs	% of Clubs Reporting Service	% No MMR in 3 Months	% No Officer Report in 12 months	% of Clubs with balance 90+ days	Number of Zone Chairs Recorded	Number District of Officers Region Vacancie Chairs ** Recorded	s
30 N	T(24)	44	0	44	0%	0	0	0	803	0	803	14	12	2 0.25%	776	18	61%	0	0	14%	50%	48%	2%	0	0	_
30 S	T(24)	37	0	37	0%	0	0	0	724	0	724	9	10	-1 -0.14%	746	20	70%	0	0	0%	32%	32%	5%	6	1 GST	
		81	0	81	0%	0	0	0	1527	0	1527	23	22	1 0.07%	1,522	19	65%	0	0	7%	42%	41%	4%	6	1	



District Health Assessment for Multiple District 31 through July 2024

	INTERNATIONAL PROPERTY OF THE				Clubs							Mem	bership				Member	Strength	Canc	ellation		Reports	5	Finance	L(eadership
	Status/ District Number Name of Month in Status	s	Clubs in Status Quo		% Status Quo Clubs n Financia Suspension	Clubs	Cancelled Clubs	Net	Members In Active Clubs		Current Total Members Count		YTD (in	ncludes tive and	YTD NetGrowth% (includes Active and Status Quo)	Months Ago	Member	% of Clubs with less than 20 members	Average Cancelled Club Age	Members Lost Due to Cancelled Clubs	% of Clubs Reporting Service	% No MMR in 3 Months	% No Officer Report in 12 months	% of Clubs with balance 90+ days	Number of Zone Chairs Recorded	Number District of Officers Region Vacancie Chairs ** Recorded
3	1 L T(24	46	0	46	0%	0	0	0	689	0	689	4	3	1	0.15%	717	15	72%	0	0	13%	50%	15%	2%	0	0 2nd VDG
3	1 I T(24	45	0	45	0%	0	0	0	878	0	878	7	13	-6	-0.68%	890	20	58%	0	0	16%	38%	0%	2%	8	0
3	10 T(24	52	0	52	0%	0	0	0	1062	0	1062	6	9	-3	-0.28%	1,049	20	54%	0	0	19%	42%	17%	2%	0	0
3	1 N T(24	53	0	53	0%	0	0	0	969	0	969	25	12	13	1.36%	972	18	72%	0	0	11%	26%	17%	4%	0	0
3	1 S T(24	45	0	45	0%	0	1	-1	867	0	867	2	14	-12	-1.37%	898	19	60%	12	8	11%	44%	29%	7%	0	0 GLT,GMT,G
_		241	0	241	0%	0	1	-1	4465	5 0	4465	44	51	-7	-0.16%	4,526	19	63%	12	8	14%	40%	16%	3%	8	0



District Health Assessment for Multiple District 32 through July 2024

MERNATIONAL				Clubs							Meml	bership)			Member	Strength	Cance	ellation		Reports	5	Finance	Le	eadership	
Status/ District Number Name of Months in Status *	Active Clubs	Clubs in Status Quo		% Status Quo Clubs in Financia Suspensior	Clubs		Net	Current Members In Active Clubs	Members	Current Total Members Count	YTD Add	YTD (i Drop A	includes ctive and	YTD NetGrowth% (includes Active and Status Quo)	Months Ago	Member	% of Clubs with less than 20 members	Average Cancelled Club Age	Members Lost Due to Cancelled Clubs	% of Clubs Reporting Service	% No MMR in 3 Months	% No Officer Report in 12 months	% of Clubs with balance 90+ days	Number of Zone Chairs Recorded		istrict fficers cancies **
32 C	58	0	58	0%	0	0	0	1380	0	1380	13	16	-3	-0.22%	1,326	24	50%	0	0	26%	36%	31%	0%	0	0	
32 S	58	0	58	0%	0	0	0	1537	0	1537	22	13	9	0.59%	1,557	27	47%	0	0	34%	31%	12%	3%	0	0	
	116	0	116	0%	0	0	0	2917	0	2917	35	29	6	0.21%	2,883	25	48%	0	0	30%	34%	22%	2%	0	0	



District Health Assessment for Multiple District 33 through July 2024

1	VIERNATIONAL .	Clubs										Mem	bership				Member	Strength	Cance	ellation	_	Reports	5	Finance	Le	aders	ship
	Status/ rict Number me of Months in Status *	Active Clubs	Clubs in Status Quo		% Status Quo Clubs n Financia uspension	Clubs	Cancelled Clubs	Net	Current Members In Active Clubs		Current Total Members Count	YTD Add	Net YTD (in Drop Act	cludes ive and	YTD NetGrowth% (includes Active and Status Quo)	Months Ago	Member	% of Clubs with less than 20 members	Average Cancelled Club Age	Members Lost Due to Cancelled Clubs	% of Clubs Reporting Service	% No MMR in 3 Months	% No Officer Report in 12 months	% of Clubs with balance 90+ days	Number of Zone Chairs Recorded	Num of Regi Cha Recoi	Officers on Vacancies irs **
33 Y	T(24)	29	0	29	0%	0	0	0	741	0	741	5	10	-5	-0.67%	766	26	52%	0	0	7%	34%	7%	3%	1	0	2nd VDG,GLT
33 <i>A</i>	T(14)	45	0	45	0%	0	0	0	1210	0	1210	8	8	0	0.00%	1,250	27	47%	0	0	11%	36%	31%	2%	6	0	1st VDG
33 N	T(24)	39	0	39	0%	0	0	0	1092	0	1092	1	4	-3	-0.27%	1,084	28	41%	0	0	13%	33%	26%	0%	6	2	GLT,GST
33 H	3	47	0	47	0%	0	0	0	1467	0	1467	15	23	-8	-0.54%	1,509	31	34%	0	0	30%	30%	9%	0%	9	0	
33 S	;	46	0	46	0%	0	0	0	1431	0	1431	5	17	-12	-0.83%	1,467	31	43%	0	0	24%	24%	20%	2%	0	0	2nd VDG
		206	0	206	0%	0	0	0	5941	0	5941	34	62	-28	-0.47%	6,076	29	43%	0	0	18%	31%	19%	1%	22	2	



District Health Assessment for Multiple District 34 through July 2024

CATERNATION	MALT				Clubs							Memb	ership			Membe	r Strength	Canc	ellation		Reports	s	Finance	Le	eadership
District I Name of		Active Clubs	Clubs in Status Quo		% Status Quo Clubs n Financial Suspension	Clubs	Cancelled Clubs	Net	Current Members I In Active Clubs	Members	Current Total Members Count	YTD Add	YTD (include Drop Active as	•	s Months d Ago	Member	Clubs with less	Average Cancelled Club Age	Members Lost Due to Cancelled Clubs	Clubs Reporting		% No Officer Report in 12 months	% of Clubs with balance 90+ days	Number of Zone Chairs Recorded	Number District of Officers Region Vacancies Chairs ** Recorded
34 A	T(24)	39	0	39	0%	0	0	0	1007	0	1007	12	10	2 0.20%	1,044	26	59%	0	0	18%	41%	3%	3%	0	0
34 B 34 C	T(24)	32 38		32 38		0	0	0	670 929	0	670 929	3 6	9	-6 -0.89% 4 0.43%			56% 47%	0	0	100% 16%		16% 26%	3% 3%	8	0
		109	0	109	0%	0	0	0	2606	0	2606	21	21	0 0.00%	2,681	24	54%	0	0	41%	30%	15%	3%	14	0



District Health Assessment for Multiple District 35 through July 2024

TATE	WATIONAL				Clubs							Meml	bership				Member	Strength	Canc	ellation		Reports	3	Finance	L(eadership
	Status/ ct Number e of Months in Status *	Active Clubs	Clubs in Status Quo		% Status Quo Clubs n Financia Suspensior	Clubs	Cancelle Clubs	Net	Current Members In Active Clubs		Current Total Members Count	YTD Add	Net@ YTD (inc Drop Activ	ludes ve and	YTD letGrowth% (includes Active and Status Quo)	Months Ago	Member	% of Clubs with less than 20 members	Average Cancelled Club Age	Members Lost Due to Cancelled Clubs	% of Clubs Reporting Service	% No MMR in 3 Months	% No Officer Report in 12 months	% of Clubs with balance 90+ days	Number of Zone Chairs Recorded	Number District of Officers Region Vacancies Chairs ** Recorded
35 L	T(22)	51	0	51	0%	0	1	-1	1028	0	1029	19	55	-36	-3.38%	1,116	20	63%	69	47	12%	18%	27%	4%	7	4 GLT
35 I	T(24)	38	0	38	0%	0	0	0	1019	0	1019	12	14	-2	-0.20%	1,029	27	45%	0	0	26%	21%	18%	3%	8	2 GST
35 O	T(23)	47	0	47	0%	0	0	0	1152	0	1152	18	12	6	0.52%	1,179	25	49%	0	0	26%	26%	21%	2%	7	2
35 N	T(15)	52	0	52	0%	0	0	0	1156	0	1156	13	18	-5	-0.43%	1,096	22	58%	0	0	17%	33%	29%	0%	10	2 2nd VDG
		188	0	188	0%	0	1	-1	4355	5 0	4356	62	99	-37	-0.84%	4,420	23	54%	69	47	20%	24%	24%	2%	32	10



District Health Assessment for Multiple District 36 through July 2024

CATE	RNATIONAL	Clubs										Memb	pership				Member	Strength	Cance	llation		Reports	3	Finance	Le	adership	
Distri Nam	Status/ ct Number e of Months in Status *	Active Clubs	Clubs in Status Quo	Clubs	% Status Quo Clubs n Financia uspension	Clubs	Cancelled Clubs	Net	Current Members In Active Clubs		Current Total Members Count	YTD Add	Neto YTD (inc Drop Acti	cludes ve and	YTD NetGrowth% (includes Active and Status Quo)	Months Ago		% of Clubs with less than 20 members	Average Cancelled Club Age	Members Lost Due to Cancelled Clubs	% of Clubs Reporting Service	% No MMR in 3 Months	% No Officer Report in 12 months	% of Clubs with balance 90+ days	Number of Zone Chairs Recorded	of	District Officers /acancies **
36 O	T(24)	32	0	32	0%	0	0	0	763	0	763	6	29	-23	-2.93%	795	24	50%	0	0	6%	28%	3%	0%	8	0	
36 R	T(24)	32	0	32	0%	0	0	0	653	0	653	4	8	-4	-0.61%	683	20	59%	0	0	9%	22%	6%	0%	0	0 2nd	VDG
36 E	T(24)	29	0	29	0%	0	0	0	575	0	575	4	4	0	0.00%	586	20	59%	0	0	10%	21%	0%	0%	6	0 1st \	/DG
36 G	T(24)	24	0	24	0%	0	0	0	663	0	663	7	1	6	0.91%	675	28	50%	0	0	8%	33%	42%	4%	0		/DG,2nd i,GLT,GMT
		117	0	117	0%	0	0	0	2654	0	2654	21	42	-21	-0.79%	2,739	23	55%	0	0	9%	26%	11%	1%	14	0	



District Health Assessment for Multiple District 38 through July 2024

THE WAY	FRIATIONAL				Clubs							Meml	pership				Member	Strength	Cance	llation		Reports	3	Finance	Le	aders	hip
	Status/ ict Number ne of Months in Status *	Active Clubs	Clubs in Status Quo		% Status Quo Clubs n Financia uspension	Clubs I	Cancelled Clubs	Net	Members In Active Clubs		Current Total Members Count		NetG YTD (incl Drop Activ	ludes re and	YTD letGrowth% (includes Active and Status Quo)	Months Ago		% of Clubs with less than 20 members	Average Cancelled Club Age	Members Lost Due to Cancelled Clubs	% of Clubs Reporting Service	% No MMR in 3 Months	% No Officer Report in 12 months	% of Clubs with balance 90+ days	Number of Zone Chairs Recorded	Numb of Regio Chair Record	Officers on Vacancies rs **
38 L	T(24)	37	0	37	0%	0	0	0	717	0	717	1	4	-3	-0.42%	732	19	59%	0	0	11%	59%	8%	0%	0	-	1st VDG,GLT,GMT ,GST
38 I	T(24)	32	0	32	0%	0	0	0	716	0	716	3	2	1	0.14%	727	22	56%	0	0	6%	31%	6%	3%	0	0	1st VDG,GLT
38 O	T(24)	24	0	24	0%	0	0	0	694	0	694	3	4	-1	-0.14%	726	29	50%	0	0	17%	38%	0%	0%	0	0	2nd VDG
38 N	T(24)	28	0	28	0%	0	0	0	669	0	669	1	3	-2	-0.30%	667	24	57%	0	0	18%	39%	0%	0%	3	0	1st VDG
		121	0	121	0%	0	0	0	2796	0	2796	8	13	-5	-0.18%	2,852	23	56%	0	0	12%	43%	4%	1%	3	0	



District Health Assessment for Multiple District 39 through July 2024

•	WIERHATIONA				Clubs							Memb	pership				Member	Strength	Cance	llation		Reports	5	Finance	Le	adership	
	Status/ strict Number ame of Months in Status *	Active Clubs	Clubs in Status Quo	Clubs	% Status Quo Clubs n Financial Suspension	Clubs	Cancelled Clubs	Net		Members	Current Total Members Count		Net YTD (in Drop Ac	cludes tive and	YTD NetGrowth% (includes Active and Status Quo)	Months Ago	Member	% of Clubs with less than 20 members	Average Cancelled Club Age	Members Lost Due to Cancelled Clubs	% of Clubs Reporting Service	% No MMR in 3 Months	% No Officer Report in 12 months	% of Clubs with balance 90+ days	Number of Zone Chairs Recorded	Region Vaca	cers
39	W T(24)	29	0	29	0%	0	0	0	858	0	858	14	13	1	0.12%	862	30	28%	0	0	28%	38%	0%	7%	0	0 2nd VDG,GL	T,GST
39	E T(24)	22	0	22	0%	0	0	0	357	0	357	1	1	0	0.00%	361	16	68%	0	0	14%	41%	0%	0%	4	0	
		51	0	51	0%	0	0	0	1215	0	1215	15	14	1	0.08%	1,223	24	45%	0	0	22%	39%	0%	4%	4	0	



District Health Assessment for Multiple District 40 through July 2024

TIME	RNATIONAL				Clubs				_			Memb	pership			Membe	r Strength	Canc	ellation	_	Reports	5	Finance	L(eadership	<u> </u>
	Status/ ct Number e of Months in Status *	Active Clubs	Clubs in Status Quo		% Status Quo Clubs in Financia Suspensior	Clubs	Cancelled Clubs	Net	Current Members In Active Clubs		Current Total Members Count	YTD Add	YTD (included Drop Active)	wth NetGrov des (includ	rth% Count 1 les Months and Ago	2 Member	Clubs with less	Average Cancelled Club Age	Members Lost Due to Cancelled Clubs	Clubs Reporting	% No MMR in 3 Months	% No Officer Report in 12 months	% of Clubs with balance 90+ days	Number of Zone Chairs Recorded	Number of Region Chairs Recorded	District Officers Vacancies **
40 N	T(24)	21	0	21	0%	0	0	0	423	0	423	5	4	1 0.24	% 42	3 20	48%	0	0	10%	38%	10%	0%	6	0 2nd	VDG
40 S	T(24)	25	0	25	0%	0	0	0	427	0	427	9	4	5 1.18	% 42	17	68%	0	0	16%	56%	48%	0%	0	0 2nd	d VDG
		46	0	46	0%	0	0	0	850	0	850	14	8	6 0.71	% 843	18	59%	0	0	13%	48%	30%	0%	6	0	



District Health Assessment for Multiple District 43 through July 2024

WERNATIONE				Clubs							Memb	ership				Member	Strength	Cance	ellation		Reports	5	Finance	Le	eadership	
Status/ District Number Name of Months in Status *	Active Clubs	Clubs in Status Quo		% Status Quo Clubs in Financia Suspensior	Clubs		Net	Current Members In Active Clubs	Members	Current Total Members Count	YTD Add	Net(YTD (inc Drop Acti	ludes ve and	YTD NetGrowth% (includes Active and Status Quo)	Months Ago	Member	% of Clubs with less than 20 members	Average Cancelled Club Age	Members Lost Due to Cancelled Clubs	% of Clubs Reporting Service	% No MMR in 3 Months	% No Officer Report in 12 months	% of Clubs with balance 90+ days	Number of Zone Chairs Recorded	of Offi Region Vaca	trict icers incies
43 K	66	0	66	0%	0	1	-1	1995	0	1995	14	24	-10	-0.50%	1,942	30	32%	41	5	20%	36%	17%	0%	11	4	
43 Y	72	0	72	0%	0	0	0	1647	0	1647	11	7	4	0.24%	1,664	23	56%	0	0	8%	43%	1%	3%	10	3	
	138	0	138	0%	0	1	-1	3642	0	3642	25	31	-6	-0.16%	3,606	26	44%	41	5	14%	40%	9%	1%	21	7	



District Health Assessment for Multiple District 44 through July 2024

To the second	ERNATIONAL				Clubs							Memb	ership			Member	Strength	Cance	ellation		Reports	5	Finance	Le	eadership	
	Status/ rict Number ne of Months in Status *	Active Clubs	Clubs in Status Quo		% Status Quo Clubs in Financial Suspensior	Clubs		Net		Members	Current Total Members Count		YTD (include Drop Active ar	YTD oth NetGrowth% es (includes nd Active and uo) Status Quo)	Months Ago	Member	% of Clubs with less than 20 members	Average Cancelled Club Age	Members Lost Due to Cancelled Clubs	Clubs Reporting	% No MMR in 3 Months	% No Officer Report in 12 months	% of Clubs with balance 90+ days	Number of Zone Chairs Recorded		strict ficers ancies **
44 N	T(24)	40	0	40	0%	0	0	0	1023	0	1023	7	5	2 0.20%	982	26	45%	0	0	25%	38%	20%	3%	3	1	
44 H	T(13)	39	0	39	0%	1	0	1	1228	0	1228	33	6 2	27 2.25%	1,234	31	38%	0	0	23%	26%	0%	3%	0	0	
		79	0	79	0%	1	0	1	2251	0	2251	40	11	29 1.31%	2,216	28	42%	0	0	24%	32%	10%	3%	3	1	_



District Health Assessment for Multiple District 49 through July 2024

MIER	ATIONAL	Clubs										Meml	pership				Member	Strength	Canc	ellation		Reports	5	Finance	Le	eadership
	Status/ et Number of Months in Status *	Active Clubs	Clubs in Status Quo	Clubs	% Status Quo Clubs in Financial Suspensior	Clubs	Cancelled Clubs	Net	Current Members M In Active II Clubs	/lembers	Current Total Members Count		YTD (inclu Drop Active	owth I udes and	YTD NetGrowth% (includes Active and Status Quo)	Months Ago	Average Member Count Per Club	% of Clubs with less than 20 members	Average Cancelled Club Age	Members Lost Due to Cancelled Clubs	% of Clubs Reporting Service	% No MMR in 3 Months	% No Officer Report in 12 months	% of Clubs with balance 90+ days	Number of Zone Chairs Recorded	Number District of Officers Region Vacancies Chairs ** Recorded
49 A	T(24)	32	0	32	0%	0	0	0	1049	0	1049	23	9	14	1.35%	1,145	33	22%	0	0	3%	50%	34%	3%	0	0 GLT,GMT,GST
49 B	T(24)	21	0	21	0%	0	0	0	669	0	669	1	1	0	0.00%	671	32	0%	0	0	0%	43%	43%	0%	0	0 2nd VDG
		53	0	53	0%	0	0	0	1718	0	1718	24	10	14	0.82%	1,816	32	13%	0	0	2%	47%	38%	2%	0	0



District Health Assessment for Multiple District 51 through July 2024

CAVTERNIA	TIONAL				Clubs							Memb	ership				Member	Strength	Cance	ellation		Reports	5	Finance	Le	eadership
Name	Status/ Number of Months in Status *	Active Clubs	Clubs in Status Quo		% Status Quo Clubs in Financia Suspensior	Clubs	Cancelled Clubs	Net	Members I In Active I Clubs		Current Total Members Count	YTD Add	YTD (inclu Drop Active	rowth N udes e and	YTD NetGrowth% (includes Active and Status Quo)	Months Ago	Member	% of Clubs with less than 20 members	Average Cancelled Club Age	Members Lost Due to Cancelled Clubs	Clubs Reporting		% No Officer Report in 12 months	% of Clubs with balance 90+ days	Number of Zone Chairs Recorded	Number District of Officers Region Vacancies Chairs ** Recorded
51 O		48	0	48	0%	0	1	-1	1894	0	1894	11	19	-8	-0.42%	1,848	39	15%	54	6	44%	13%	2%	2%	11	4 GLT,GST
51 E 51 C	T(24)			26 28		0	0	0	653 843	0	653 843	3	4	-1 -9	-0.15% -1.06%	622 831		58% 36%	0	0	19% 43%	35% 36%	15% 18%	4% 4%	7	0
		102	0	102	0%	0	1	-1	3390	0	3390	16	34	-18	-0.53%	3,301	33	31%	54	6	37%	25%	10%	3%	18	4



District Health Assessment for Multiple District 60 through July 2024

MERMATIONAL				Clubs							Meml	pership				Member	Strength	Cance	ellation		Reports	5	Finance	L(eadership
Status/ District Number Name of Months in Status *	Active Clubs	Clubs in Status Quo		% Status Quo Clubs in Financia Suspensior	Clubs		Net	Current Members In Active Clubs	Members	Current Total Members Count	YTD Add	YTD (inclue Drop Active	owth N des and	YTD letGrowth% (includes Active and Status Quo)	Count 12 Months Ago		% of Clubs with less than 20 members	Average Cancelled Club Age	Members Lost Due to Cancelled Clubs	% of Clubs Reporting Service	% No MMR in 3 Months	% No Officer Report in 12 months	% of Clubs with balance 90+ days	Number of Zone Chairs Recorded	Number District of Officers Region Vacancies Chairs ** Recorded
60 A	55	0	55	0%	0	0	0	1612	0	1612	17	17	0	0.00%	1,622	29	20%	0	0	27%	5%	9%	0%	8	3
60 B	56	2	58	0%	0	0	0	1922	34	1956	8	13	-5	-0.25%	2,022	34	21%	0	0	33%	10%	7%	7%	11	4 2nd VDG
	111	2	113	0%	0	0	0	3534	34	3568	25	30	-5	-0.14%	3,644	32	20%	0	0	30%	8%	8%	4%	19	7

District Health Assessment for District 10 through July 2024

WERNATION !				Clubs							Mem	bership			Membe	r Strength	Canc	ellation		Reports	5	Finance	Le	eadership	
Status/ District Number Name of Months in Status *	Active Clubs	Clubs in Status Quo		% Status Quo Clubs in Financia Suspensior	Clubs I	Cancelled Clubs	Net	Current Members I In Active Clubs	Members	Total	YTD Add	YTD (inclu Drop Active	owth NetGrow	h% Count 1: s Months nd Ago		Clubs with less	Average Cancelled Club Age	Members Lost Due to Cancelled Clubs	Clubs Reporting		% No Officer Report in 12 months	% of Clubs with balance 90+ days	Number of Zone Chairs Recorded		istrict ficers ancies
10	47	0	47	0%	0	0	0	1314	0	1314	18	10	8 0.619	6 1,30 1	28	34%	0	0	4%	45%	13%	2%	0	0	
	47	0	47	0%	0	0	0	1314	0	1314	18	10	8 0.619	6 1,301	28	34%	0	0	4%	45%	13%	2%	0	0	



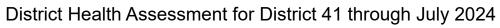
District Health Assessment for District 15 through July 2024

•	WIERWATIONAL				Clubs							Memb	pership			Member	Strength	Cance	ellation		Reports	S	Finance	Le	eadership	
	Status/ strict Number ame of Months in Status *	Active Clubs	Clubs in Status Quo		% Status Quo Clubs in Financial Suspensior	Clubs	Cancelled Clubs	Net	Current Members I In Active I Clubs			YTD Add	YTD (inclu Drop Active	owth NetGrowth	% Count 12 Months d Ago		% of Clubs with less than 20 members	Average Cancelled Club Age	Members Lost Due to Cancelled Clubs	% of Clubs Reporting Service	% No MMR in 3 Months	% No Officer Report in 12 months	% of Clubs with balance 90+ days	Number of Zone Chairs Recorded		District Officers Vacancies
15	T(24)	40	0	40	0%	0	0	0	883	0	883	1	3	-2 -0.23%	901	22	65%	0	0	0%	55%	30%	3%	3	0 2nd	VDG
		40	0	40	0%	0	0	0	883	0	883	1	3	-2 -0.23%	901	22	65%	0	0	0%	55%	30%	3%	3	0	

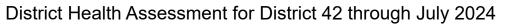


District Health Assessment for District 37 through July 2024

MIERNATIONAL				Clubs							Mem	bership				Member	Strength	Cance	llation		Reports	3	Finance	Le	eadership	
Status/ District Number Name of Months in Status *	Active Clubs	Clubs in Status Quo			Clubs I		Net		Members		YTD Add	YTD (inclu Drop Active	owth NetGro	owth% Cou udes Mo e and A	unt 12 onths		with less	Average Cancelled Club Age		% of Clubs Reporting Service	% No MMR in 3 Months	% No Officer Report in 12 months	% of Clubs with balance 90+ days	Number of Zone Chairs Recorded	Number of (Region V Chairs Recorded	Officers
37	58	0	58	0%	0	0	0	1511	0	1511	7	10	-3 -0.2	20% 1	1,501	26	40%	0	0	10%	36%	10%	7%	0	0	
	58	0	58	0%	0	0	0	1511	0	1511	7	10	-3 -0.2	20% 1	1,501	26	40%	0	0	10%	36%	10%	7%	0	0	



MERIATIONIN				Clubs							Mem	bership				Member	r Strength	Canc	ellation		Reports	5	Finance	L	eadership
Status/ District Number Name of Months in Status *	Active Clubs	Clubs in Status Quo	Clubs		Clubs		Net	Members	Members		YTD Add	YTD (inclu Drop Active	owth N ides and	YTD NetGrowth% (includes Active and Status Quo)	Months Ago		% of Clubs with less than 20 members	Average Cancelled Club Age	Members Lost Due to Cancelled Clubs	% of Clubs Reporting Service		% No Officer Report in 12 months	% of Clubs with balance 90+ days	Number of Zone Chairs Recorded	Number District of Officers Region Vacancies Chairs ** Recorded
41	70	0	70	0%	0	0	0	1859	0	1859	15	21	-6	-0.32%	1,834	27	40%	0	0	9%	41%	29%	3%	0	0 2nd VDG
	70	0	70	0%	0	0	0	1859	0	1859	15	21	-6	-0.32%	1,834	27	40%	0	0	9%	41%	29%	3%	0	0



The state of the s	ERNATIONAL	T			Clubs							Mem	bership				Member	Strength	Canc	ellation	_	Reports	s	Finance	Le	eadership	
	Status/ rict Number ne of Months in Status *	Active Clubs	Clubs in Status Quo	Clubs	% Status Quo Clubs n Financial uspension	Clubs	Clubs	Net		embers		YTD Add	Net C YTD (inc Drop Activ	ludes ve and A	YTD etGrowth% (includes Active and tatus Quo)	Count 12 Months Ago		% of Clubs with less than 20 members	Average Cancelled Club Age	Members Lost Due to Cancelled Clubs	% of Clubs Reporting Service	% No MMR in 3 Months	% No Officer Report in 12 months	% of Clubs with balance 90+ days	Number of Zone Chairs Recorded	Number District of Officers Region Vacancies Chairs ** Recorded	
42	T(24)	25	0	25	0%	0	0	0	993	0	993	4	10	-6	-0.60%	965	40	32%	0	0	8%	24%	28%	8%	4	3 1st VDG,2nd VDG	
		25	0	25	0%	0	0	0	993	0	993	4	10	-6	-0.60%	965	40	32%	0	0	8%	24%	28%	8%	4	3	

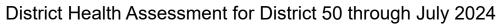


District Health Assessment for District 45 through July 2024

•	WERHATIONIA .				Clubs							Memb	bershi	р			Member	Strength	Cance	llation		Reports	3	Finance	Le	eadership	
	Status/ istrict Number Name of Months in Status *	Active Clubs	Clubs in Status Quo	Clubs		Clubs		Net	Current Members In Active Clubs	Members	Current Total Members Count		YTD Drop A	(includes Active and	YTD NetGrowth% (includes Active and Status Quo)	Months Ago	Member	% of Clubs with less than 20 members	Average Cancelled Club Age	Members Lost Due to Cancelled Clubs	% of Clubs Reporting Service	% No MMR in 3 Months	% No Officer Report in 12 months	% of Clubs with balance 90+ days	Number of Zone Chairs Recorded	Number D of O Region Vac Chairs Recorded	Officers
45	5 T(24)	30	0	30	0%	0	0	0	946	0	946	4	15	-11	-1.15%	964	32	23%	0	0	23%	23%	23%	3%	0	0	
		30	0	30	0%	0	0	0	946	0	946	4	15	-11	-1.15%	964	32	23%	0	0	23%	23%	23%	3%	0	0	



(WIERHATIONAL .				Clubs							Memb	bership				Member	Strength	Canc	ellation	_	Reports	3	Finance	Le	adersh	ip
	Status/ strict Number ame of Months in Status *	Active Clubs	Clubs in Status Quo	Clubs	% Status Quo Clubs n Financial Suspension	Clubs		Net		/lembers		YTD Add	NetG YTD (inc Drop Activ	ludes /e and	YTD NetGrowth% (includes Active and Status Quo)	Count 12 Months Ago	Count	% of Clubs with less than 20 members	Average Cancelled Club Age	Due to	% of Clubs Reporting Service	% No MMR in 3 Months	% No Officer Report in 12 months	% of Clubs with balance 90+ days	Number of Zone Chairs Recorded	Number of Region Chairs Record	Officers 1 Vacancies 2 **
46	T(24)	47	0	47	0%	0	0	0	1122	0	1122	15	35	-20	-1.75%	1,142	24	47%	0	0	21%	17%	11%	6%	11	4 2	and VDG
		47	0	47	0%	0	0	0	1122	0	1122	15	35	-20	-1.75%	1,142	24	47%	0	0	21%	17%	11%	6%	11	4	_



WERNATION NO.				Clubs							Mem	bership				Member	Strength	Canc	ellation		Reports	3	Finance	Le	eadership
Status/ District Number Name of Months in Status *	;	Clubs in Status Quo		% Status Quo Clubs n Financial Suspension	Clubs		Net	Members	Members	Current Total Members Count	YTD Add	YTD (incl Drop Activ	rowth udes e and	YTD NetGrowth% (includes Active and Status Quo)	Months Ago		% of Clubs with less than 20 members	Average Cancelled Club Age	Members Lost Due to Cancelled Clubs	% of Clubs Reporting Service	% No MMR in 3 Months	% No Officer Report in 12 months	% of Clubs with balance 90+ days	Number of Zone Chairs Recorded	Number District of Officers Region Vacancies Chairs ** Recorded
50	54	0	54	0%	0	1	-1	1362	0	1362	47	47	0	0.00%	1,435	25	43%	59	11	33%	28%	22%	0%	14	0
_	54	0	54	0%	0	1	-1	1362	2 0	1362	47	47	0	0.00%	1,435	25	43%	59	11	33%	28%	22%	0%	14	0



WERNATIONIS				Clubs							Mem	bership)			Member	Strength	Canc	ellation		Reports	3	Finance	Le	eadership	
Status/ District Number Name of Months in Status *	Active Clubs	Clubs in Status Quo		% Status Quo Clubs in Financia Suspensior	Clubs		Net	Current Members In Active Clubs	Members	Total	YTD Add	YTD (i Drop Ac	ncludes	YTD NetGrowth% (includes Active and Status Quo)	Count 12 Months Ago		% of Clubs with less than 20 members	Average Cancelled Club Age	Members Lost Due to Cancelled Clubs	Clubs Reporting	% No MMR in 3 Months	% No Officer Report in 12 months	% of Clubs with balance 90+ days	Number of Zone Chairs Recorded		istrict fficers cancies
N 1	3	0	3	0%	0	0	0	176	0	176	1	0	1	0.57%	171	59	0%	0	0	0%	33%	0%	0%	10	0	
	3	0	3	0%	0	0	0	176	0	176	1	0	1	0.57%	171	59	0%	0	0	0%	33%	0%	0%	10	0	

^{* -} District Status: P - Provisional, T - Transitional.

^{** -} District Officers Vacancies: DG - District Governor, 1st VDG - First Vice District Governor, 2nd VDG - Second Vice District Governor.